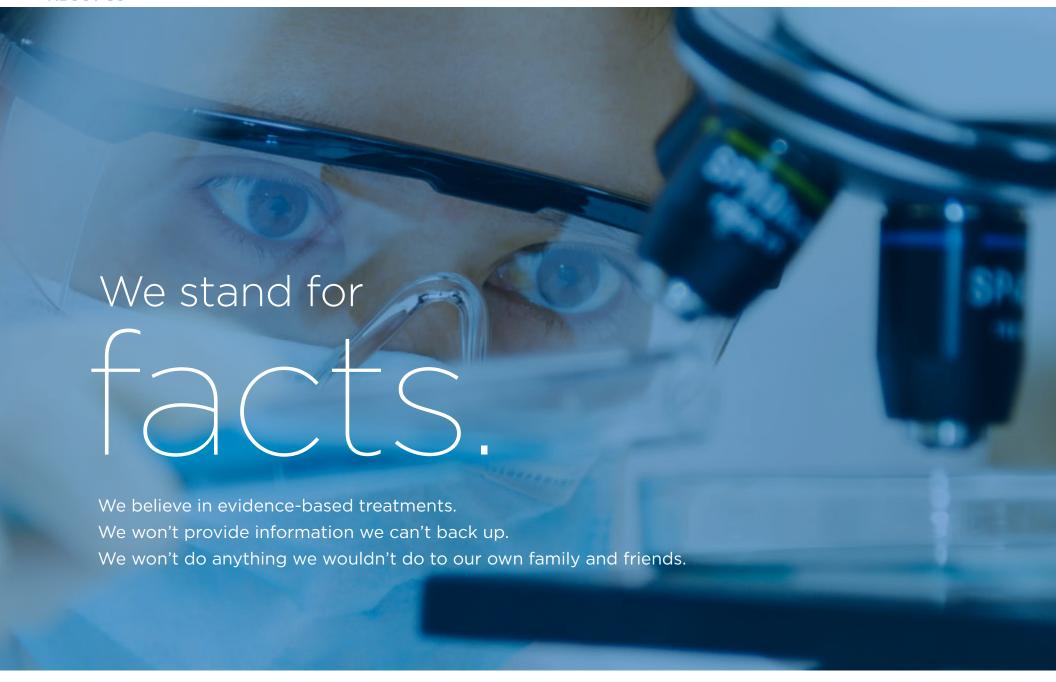


The goal of Doctorpedia[™] is to empower everyone to make better decisions about our health by delivering comprehensive and credible online health information.


We created a platform for everyone to learn directly from doctors, and to provide the most reliable health management resources and tools.

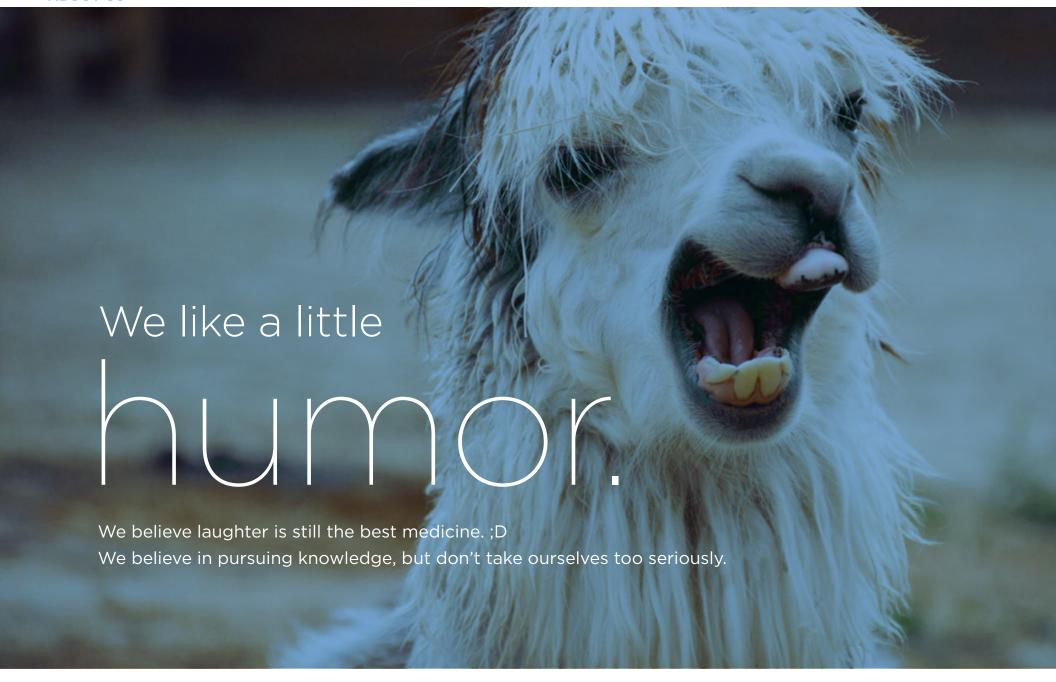
It's what online health information should be.











Logo Branding



PRIMARY LOGO

Default logo should be the first option at all times.

Monochromatic and reverse logos can be used as alternative options when necessary.

Default logo:



Monochromatic



Reverse



PRIMARY LOGO WITH TAGLINE

This is a guideline for proportion of tagline size to full logo.

Yellow guide indicates horizontal spacing between logo and tagline.



Healthcare in your hands



LOGO ICONS

Default icon can be used as an avatar (like in social use), or as a graphic element.

Alternative icon must only have solid colors.

They should be used *very* sparingly. Example of use would be page footers, or as an end mark to indicate the ending of an article.

Primary icon:



Alternative icon:



Monochromatic



Monochromatic



Reverse



Reverse



CONDITION SITE LOGO

Condition Site Logo is in Gotham

Default logo:



Monochromatic

Conditionpedia

Reverse

Conditionpedia

CONDITION SITE LOGO APPLICATION

Ways to apply logo.

Examples:

Erectile Dysfunction pedia

Cataracts pedia

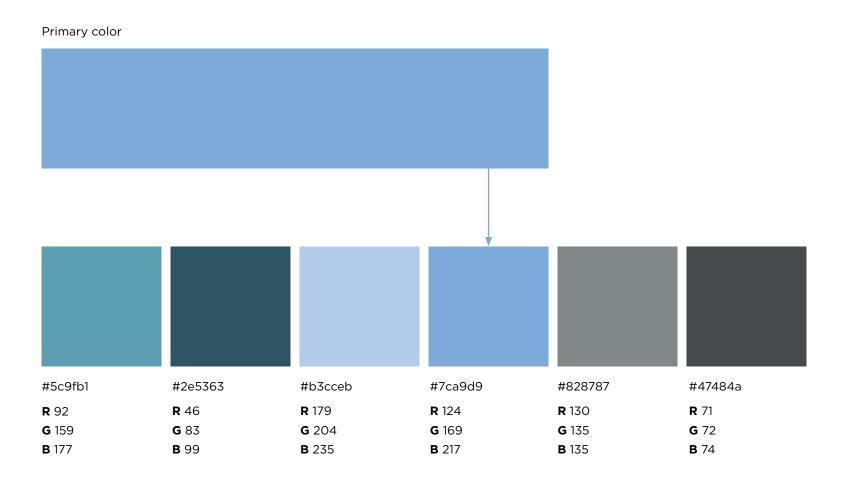
LowerBackPainpedia


Glaucomapedia

TeethWhiteningpedia

Colors







TEXT LINKS AND BUTTONS

There are two kinds of buttons. Doctorpedia mothership and condition site each has a unique default button.

Text links across all Doctorpedia websites would be the same.

on backgrounds with similar values, they can be either white or dark grey.

Primary button color (DP mothership):

Subscribe

#00dcff

R 0

G 220

B 255

Primary button color (condition websites):

Read more $\, o \,$

#06c0f6 #413d94

R 6 **R** 65

G 192 **G** 61

B 46 **B** 148

Alternative color (primarily text links):

text link.com

#00b5dc

R 0

G 181

B 220

Tone





We are down-to-earth.





Typography



There are 3 primary fonts:

Montserrat **Open Sans** Roboto

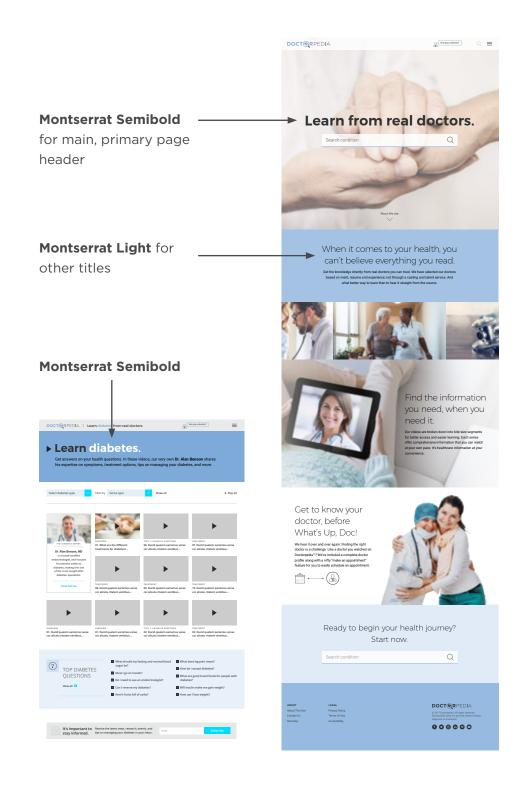
Montserrat for large headlines

Large headers are Montserrat Light.

Montserrat

Example of usage

See past developer specs for detailed information.



TAGLINE FONT (PRINT & DIGITAL)

Tagline font is Gotham Light for print use.

Tagline font is Montserrat Light for <u>digital</u> use.

Gotham Light for print

Healthcare in your hands

Montserrat Light for digital

Healthcare in your hands

There are 3 primary fonts:

Montserrat **Open Sans** Roboto

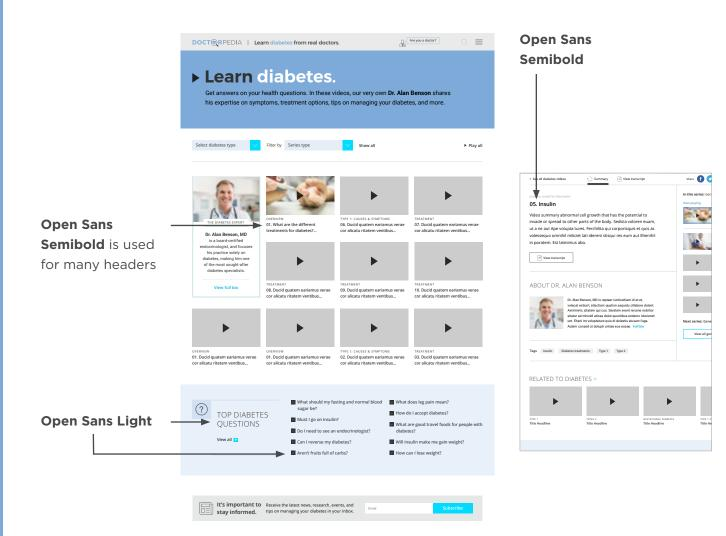
Open Sans Semibold for article H1s

Article headlines are Open Sans Semibold.

Open Sans Semibold

Example of usage

See past developer specs for detailed information.



There are 3 primary fonts:


Montserrat Open Sans Roboto Roboto family for body copy

Body copy is Roboto Family. La santia prae consedit, optatem perioris aturitamende commolleniet atem quae consers pernam qui ut magnam nonsequi.

porepernatet estrum illanis eum sandusam
rempererat prati officid mi, sit aute eum hil earum,
quideni musdam quasperion rehenis eum ut mo
que doluptatur, suntibu scidebis reium volescidus
molupit aessiti onsequi cus aut minture stotatur?
Quidis exeria vellaccatur, il ipsant enit, simagnis
dit, nia pelecabor as antorer ionestrum quisque am
int lis eres apid quias es esciiste presto estiandem
dolentia videliqui comnimus estibus, natet eratem

Graphics









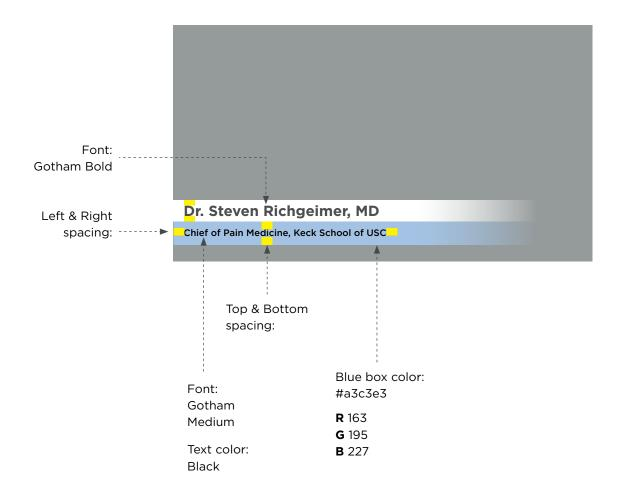




$$\rightarrow$$
 \downarrow \uparrow \leftarrow

Video Graphics







Thank you.



Healthcare in your hands